
The following catalog has gaps in its page numbers, or doesn't have any numbers. We have chosen to leave the page numbering in the order that Acrobat assigns it.





OPERATOR'S MANUAI AND PARTS CATALOG



TL SERIES

Engine Driven, 12-Volt Battery Charge:

for

Recreational Vehicles

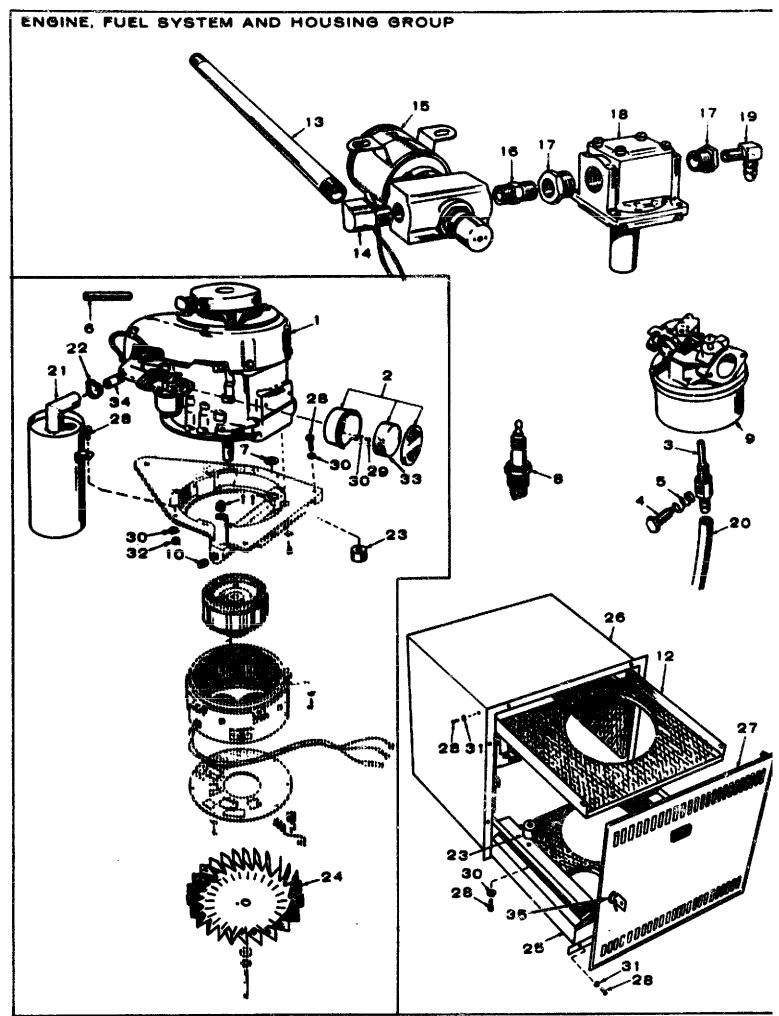
•



00 73RD AVENUE N.E. . MINNEAPOLIS, MINNESOTA 5543;

A DIVISION OF ONAN CORPORATION

Redistribution or publication of this document by any means, is strictly prohibited.



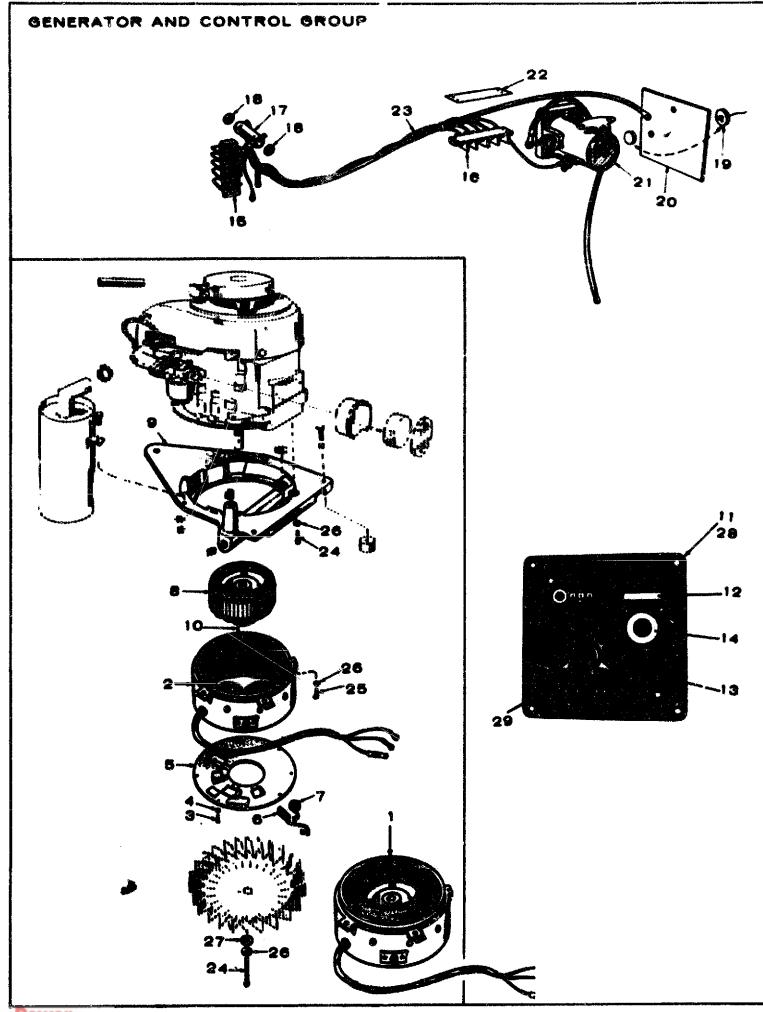
REF NO.		QTY. USED	PART DESCRIPTION
-			
1	10041103	ŧ	*Engine, Complete - Includes Parts Marked &
2	140A 1147	1	ACleaner, Air (Complete)
3	148A707	1 1	AAdepter, Gas
4	148A708	1 1	AScrew, Carburetor
5	146A 117	i †	ASpring, Power Needle
6	503A318	ł.	Spacer, Statter Rope
	508A169	1	Washer, Neoprene - Oil Line Adapter
8	167-238	1	APlug, Spark
9	146A 167	1	Carburator - Includes Parts Marked T
10	505-54	I	Plug, Pipe - Oil Drain
11	505-110	\$	Plug, Pipe - Oil Fill
12	405C1932	ŧ	Baffle, Air Inlet (Incl. Insulation
13	505-753	i	Nipple, Pipe $(1/8 \times 1/2^{\prime\prime})$
14	502-20	1	Elbow, Street - Fuel Solenoid
15	307P1147	1	Solensid, Puel
16	502-82	ł	Nipple, Nex - Fuel Solenoid Regulator
17	505-16	2	Bushing, Reducer - Regulator Inlet & Outlet
18	149-712	l I	Regulacor, Gas
19	502-3 (3	1	Elbow, Regulator Outlot
20	503-449	1	Hose, Fuel
21	155C1165	I	Muffler, Exhaust
77	503A183	1	Clamp, Muffler
23	402A78	3	Maunt, Wibration
24	13402314	l l	Wheel, Mower
25	405C1917		Base (Includes Insulation)
26	40501902	1	Heusing (includes Insulation)

我继严.	PART	QTY.	Part
NO.	NO.	USED	DESCRIPTIONS
27	DOOR (INCI	LUDES IN	SULATION AND LOCK)
	40581929	ł	Standard (Painted)
	40581939	1	Optional (Stainless Steel)
28	SCREW, HE?	K CAP	
	800-45	3	Base Mounting
	800-5	ł	Muffler Mounting
	800-2	4	Housing to Base
	890-2	5	Baffle & Housing
	800-45	3	Vibration Dampener Mounting (5/16-18 x 5/8")
29	815-367	2	AScrew, Round Head - Air Cleane Mounting
30	WASHER, LO	DCK	•
	850-45	3	Base Mounting
	850-30	2	AAir Cleaner Mounting
	850-40	1	Muffler Mounting
	850-45	6	Vibration Damponer Mounting
31	WASHER, SH	IAKEPRO	OF
	853-13	4	Housing to Base
	853-13	5	Baffle to Housing
32	862-1	1	Nut, Hex - Muffler Mounting
33	140A1167	1	Element, Air Cleaner
34	505-185	t	ANipple, Element
35	406-345	1	Lock, Door

- * For angine components not listed, contact your noirest Tecumseh Products debier, giving complete Model and Serial Number.
- & Parts included in 100A1103 engine. † Parts included in 146A167 carburetor.
- NOTE: Tecumseh Products Company has established a short block number 750270 and a crankshaft number 31876 for this engine, to be purchased from your nearest Tecumseh dealer.



.



_ .

Power Generation

Redistribution or publication of this document by any means, is strictly prohibited.

REF.		QTY.	PART	REF.	PART	QTY.	PART
NO.	NO.	USED	DESCRIPTION	NO.	NO.	USED	DESCRIPTIONS
ŧ	249014	ŧ	Generator, Complete (Includes	19	358-25	ļ	Recuirer, Suiscon
			Parts Marked *)	20	363-61	1	Sink, Heat
2	249-15	1	*Prame Assembly (Includes	21	30781046	Ŧ	Relay, Start Solenoid
			Parts Marked 1)	22	332-1476	1	Strip, Marker
3	249-21	•	*1Screw, Pan Head	23	3380671	1	Harness, Wiring (Includes Paris
4	249-20		* 1Washer, Lock	•••			Harked 1
5	249-19	8	*1Plate Assembly, Yoke	24	SCREW, HE?	CAP	· · · •
6	249-17	4	*iBrush	•••	800-31	3	Generator Adapter to Engine
7	249-18	4	* 15pring, Brush		800-59	1	Generator, Through
8	249-16	•	Armature Assembly	25	812-125	< C	Screw, Round Head - Generator
9	231E156	I I	Adapter, Generator		W14-14#		te Adapter
10	514-185	1	Pvn, Roll-Generator Drive	26	WASHER, LO	Х×	
11	301 A 3607	1	** Penel, Centrel	4.4	seso-45	~~	Generator Adapter to Engine
12	322-116		** Light		850-35	r L	Generator to Adapter
13	308-312	1	** Switch, Renning Time		850-50		Generator Through Screw
14	313P34	+	** Switch, Stert	27	526A240	2	Washer, Flat - Generator
15	332A537	I	†Block, Terminal (4 Place - Solder Terminals)	47	348-4	•	Through Screm
16	3324514	1	†Bieck, Terminal (4 Place - Screw Terminals)	20	300-936	9	Control Assembly - Includes Parts Marked **
17				29	KNOB, RUNN	ING TIM	ESWITCH
	304A168		TResister (I.S-Ohm, 25Wett)		3087335	1	6 ¹ ach
18	304A14	4	Washer, Resistor Cantering	I	308P336	1	i wory

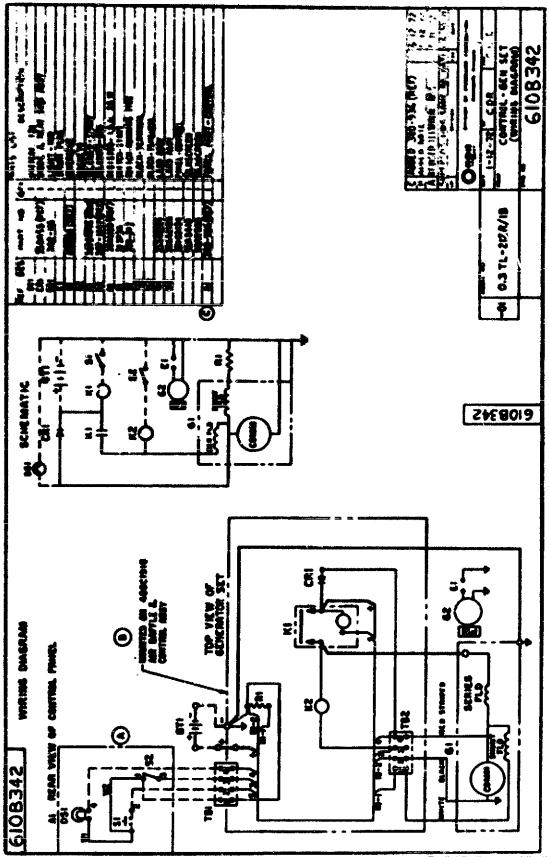
* Included in Complete Generator Number 249014.

.

** Included in Control Assembly 300-936. Elincluded in Frame Assembly Number 249-15. Tincluded in Wring Hamess Humber 3380671



•





SPECIAL PARTS LIST FOR MODEL _______ 0.3TL-212R _____ SPEC ______ 1B

FOR STANDARD PARTS REFER TO CATALOG _______ KEY NO. ____

(PARTS CATALOG ALSO CONTAINS COMPONENTS FOR MAJOR OPTIONAL FEATURES LISTED BELOW)

WIRING DIAGRAM NO. (AC)610-0349-01

PART NO.	QTY.	DESCRIPTION	PART NO.	QTY.	DESCRIPTION
		f		I	
	-				
21-0196	1	Holder Assembly, Fuse (Includes Fuse)			
21-0195	1	Fuse, 3 Amp			
					•
					• •
		ł		. ,	
		:			

Generation 1 1070

SPECIAL PARTS LIST FOR MODEL _____0.3TL-212R SPEC _____11810B

FOR STANDARD PARTS REFER TO CATALOG 919-0303 KEY NO. ___

(PARTS CATALOG ALSO CONTAINS COMPONENTS FOR MAJOR OPTIONAL FEATURES LISTED BELOW

WIRING DIAGRAM NO. (AC)610-0349-01

PART NO.	QTY.	DESCRIPTION	PART NO.	QTY.	DESCRIPTION
		**************************************		1	· ·
					٤.
Manufactu	red For	:: Airstream			
321-0196	1	Holder Assembly, Fuse (Includes Fuse)			
321-0195	1	Fuse, 3 Amp			
		:			
		• .			
			i.		
				·	
mins Powe	r			R	Redistribution or publication of this docu

Dessie

Redistribution or publication of this document by any means, is strictly prohibited.