SUPPLEMENT INDEX FOR NH SERIES - 940-0315

SUPPLEMENT NO.	DATE	FICHE LOCATION
900-0194	12/75	E3
940-1012	11/77	E7

UserFriendlyCDs

http://stores.ebay.com/UserFriendlyCDs

900-0194 SUPPLEMENTARY PARTS LIST (12/75)

These parts apply to the 4.0BF-1R/9500 and 6.0NH-1R/9500 Power Drawer Electric Power Plants. Use these parts in place of/or in addition to those parts listed in the Operators Manual and Parts catalog designated below. Parts listed apply to both models unless otherwise stated.

Parts similar in appearance to those in the parts catalog are not illustrated.

MODEL

OPERATORS MANUAL AND PARTS CATALOG 4.0BF-1R/9500 965-0315 6.0NH-1R/9500 940-0315 Δ 27 2 A

OIL SYSTEM GROUP

REF. NO.	PART NO.	QTY. USED	PART DESCRIPTION
1	123-1164	1	Cap and Indicator, Oil Fill - used up to Serial #1753125014- BF only
1A	123-1162	1	Cap and Indicator, Oil Fill - (Includes Gasket) - used beginni Serial #1753125015-BF Only
2	123-1208	1	Tube, Oil Fill - Used up to Serial #1753125014 - BF Only
2A	123-1179	1	Tube, Oil Fill - Used beginning Serial #1753125015 - BF Only
7	PLUG, OIL DRA 102-0716 102-0737	IN (Order by Si 1 1	
8		RAIN PLUG (Orde 1 1	•
26	502-0196	• 1	Elbow, (90 ⁰) - Street - Low Oil Pressure Switch - NH Only
27	123-0191	1	Gasket, Oil Fill Cap - BF Only
	CYL	INDER BLOCK GRO	UP
REF. NO.	PART NO.	QTY. USED	PART DESCRIPTION
30	110-1807	4	Guide, Valve (Included in Cylinder Block Assembly) - BF Only

CRANKSHAFT, FLYWHEEL, CAMSHAFT AND PISTON GROUP

REF. NO. 11

.

.

PART NO.	QTY. USED	PART DESCRIPTION
PISTON AND PIN	(INCLUDES	RETAINING RINGS) - NH Only
112-0141	2	Standard
112-0141-05	2	.005" Oversize
112-0141-10	2	.010" Oversize
112-0141-20	2	
		.020" Oversize
112-0141-30	2	.030" Oversize
112-0141-40	2	.040" Oversize
G.	A Contraction of the second se	16

FUEL SYSTEM GROUP

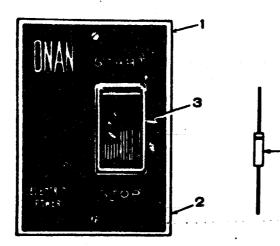
REF.	NO.	PART NO.	QTY. USED	PART DESCRIPTION
12 LINE, FLEXIBLE FUEL (Order by Length)				
		501-0001	1	6" Long
		501-0003	1	9" Long
16		ELBOW (90 ⁰) -	STREET - FUEL PU	
		502-0020	1	BF
		502-0196	1	NH
37		502-0002	1	Elbow - Fuel Pump Outlet
41		DELETE		
42		307-1279	1	Valve, Solenoid
44		502-0082	1	Nipple - Hex - Fuel Pump Inlet
		CARBUI	RETOR PARTS GROUP	
REF.	NO.	PART NO.	QTY. USED	PART DESCRIPTION
11		GASKET, BOWL F	RETAINER (INCLUDE	D IN GASKET KIT)
		146-0183	. 1	Black
		146-0196	1	Red
GEAR COVER GROUP				
REF.	NO.	PART NO.	QTY. USED	PART DESCRIPTION
13		526-0065	5	Washer (5/16") Copper - Gear Cover Mounting
		GOVERNOR, STAT	OR, CHARGING ALTE	v
			VER HOUSING GROUP	
REF. N	10.	PART NO.	QTY. USED	PART DESCRIPTION
3		150-1418	1	Stud, Governor Adjusting - BF (
12.		191-1106	1	Regulator, 12 Volt
		IG	NITION GROUP	
REF. 1	NO.	PART NO.	QTY. USED	PART DESCRIPTION
16		312-0027	1	Condenser, Ignition


http://stores.ebay.com/UserFriendlyCDs

GENERATOR GROUP

REF. NO.	PART NO.	QTY. USED	PART DESCRIPTION
9	ARMATURE ASS	SEMBLY, WOUND	
	201-1986	1	*BF Only - Used up to Serial #1753125014
	201-1988	1	BF Only - Used beginning Serial #1753125015
12	FRAME AND ST	TATOR, WOUND	
	220-1857	1	*BF Only - Used up to Serial #753125014
	220-1859	1	BF Only - Used beginning Serial #1753125015
17	REACTOR	•	e.
	315-0380	1	BF Only - Used up to Serial #1753125014
	315-0410	1	BF Only - Used beginning Serial #1753125015

* These parts no longer available - order both 201-1988 and 220-1859 for replacement.



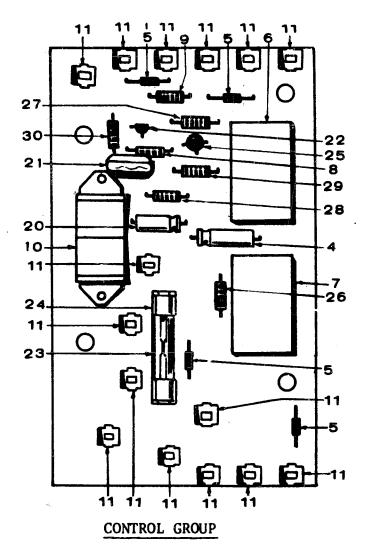


REMOTE CONTROL GROUP - OPTIONAL EQUIPMENT

5

REF. NO.	PART NO.	QTY. USED	PART DESCRIPTION
1	300-0985	1	Control Assembly, Remote
2	301-3566	1	(Includes Parts Marked +) +Panel, Control
-		I.	•
3	308-0341	1	*+Switch, Rocker
4	300-0986	1	Control Assembly, Deluxe Remote (Includes Parts Marked *)
5	359-0008	1	*Diode, Zener
6	301-3606	1	*Panel, Control
7	302-0885	1	*Meter, Running Time
8	302-0888	1	*Meter, Battery Voltage

+ - Included in 300-0985 Control Assembly.
* - Included in 300-0986 Control Assembly.



١

REF. N	O. PART NO.	QTY. USED	PART DESCRIPTION
3	300-1073	1	Control Assembly (Includes Parts Marked *)
4	356-0058	1	*Capacitor (100 Mfd., 25 VDC)
5	357-0004	4	*Rectifier, Silicon
6	307-1309	1	*Relay, Start Disconnect (Includes Dust Pad)
7	307-1308	1	*Relay, Engine Stop (Include: Dust Pad)
8	350-0524	1	*Resistor (100-Ohm, 1/2 Watt
9	350-0526	1	*Resistor (150-Ohm, 1/2 Watt
10	308-0320	1	*Switch
11	332-1511	15	*Tab, Stake
20	356-0046	1	*Capacitor (5 Mfd., 25 Volt)
21	355-0025	· 1	*Capacitor (.1 Mfd., 100 Volt
22	364-0017	1	*Rectifier, Gate Control
			(8 Amp., 30 Volt) '
23	321-0181	1	*Fuse, 5 Amp
24	321-0163	2	*Clip, Fuse Holder
25	361-0006	1 1	*Transistor, Unijunction
26	350-0370		*Resistor (200-Ohm, 1/2 Watt)
27	350-0568	1	*Resistor (470 K Ohm, 1/2 Wat
28	350-0421	1	*Resistor (27 K Ohm, 1/2 Watt
29	350-0416	1	*Resistor (16 K Ohm, 1/2 Watt
30	350-0325	1	*Resistor (2.7 Ohm 1/2 Watt)

* Parts Included in the 300-1073 Control Assembly

http://stores.ebay.com/UserFriendlyCDs